



Project:	
Type:	



ARCHISHAPE® Media Tube runs on 24V power supply, and fits into any wall, façade or media lighting application with tight installation requirements, while the wide beam angle output and 10-pixels-per-meter ensures a smooth illumination experience. This product greatly simplifies the lighting installation for building façades, media applications, bridges and more.

#### **Product Specifications**





	Direct View		Diffused Vi	Diffused View		
	300mm	500mm	1000mm	300mm	500mm	1000mm
Light Source	18 RGB	30 RGB	60 RGB	18 RGB	30 RGB	60 RGB
Color Range	16.7 Million a	additive RGB cold	ors			
Beam Angle	95°			110°x170°		
Luminous Flux	105 lm	175 lm	350 lm	84 lm	140 lm	280 lm
Efficacy	25 lm/W			19 lm/W		
Pixel Pitch	100mm			100mm		
Pixel Configuration	6 RGB LEDs	per pixel		6 RGB LEDs per pixel		
Number of Pixel	3 pixels	5 pixels	10 pixels	3 pixels	5 pixels	10 pixels
Housing	Extruded Alu	Extruded Aluminum		PC		
Cover Lens	Clear Glass					
Adjustment Options	Adjustable					
Dimensions (W x H)	23.5x27.2mm (without bracket) 23.5x37mm (without		(without bracket)	ket)		
Dimensions (L)	300mm	500mm	1000mm	300mm	500mm	1000mm
Weight	0.35kg	0.52kg	0.85kg	0.35kg	0.52kg	0.85kg
Regulatory Listing & Safety Approval	CE					
Operating Temperature	-30°C to +50°C / -22°F to +122°F					
Storage Temperature	-40°C to +70	-40°C to +70°C / -40°F to +158°F				
Environment	Outdoor, IP6	6				
Humidity	10-90%, nor	-condensing				

#### **Electrical Specifications**

Operating Voltage	24V DC
Power Consumption	4.2W / 7W / 14W

#### System Specifications

Control	DMX512
Power Supply	LED Engine 24V Outdoor
Addressing Options	Manual Addressing with 3rd party addressing device

LED CHARACTERISTICS Because LEDs are semiconductor devices, their performances are subject to inherent variability commonly found in semiconductor industry. To improve consistency in performance across the same product, LED manufacturers "sort" LEDs into bins according to different preset parameters, such as forward driving voltage, illumination, etc. Whereas binning is a sorting function, it is not a correction process. Inherent variability in the manufacturing process results always in different binning distributions according to different production lots. Traxon uses automatically binned LEDs on its products, thereby minimizing output variations within the model range.

As with all electronic devices, LED output degrades over time – a term called lumen depreciation. This also explains why it is nearly impossible to expect photometric performances of two LED products with different service life spars to be the same. The rate of LED degrade is a complicate function of many factors such as operating efficiency, duration of continuous operation, and more significantly, environmental conditions (ambient temperature rare example). If allowed working under operating temperature rare, and with good ventilation, LED devices enjoy ong service lives over conventional light sources. When using/installing LED devices, care should be taken to ensure that the devices will operate within the operating conditions specified in respective product literature.

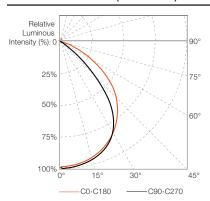
This product contains a light source of energy efficiency class G to Regulation (EU) No 2019/2015. Lumen measurement compiles with LM-79-08 standard. Lumen maintenance is calculated based on LM-80 compiliant measurement.

#### www.traxontechnologies.com

©2021 TRAXON TECHNOLOGIES - AN OSRAM BUSINESS. ALL RIGHTS RESERVED. TRAXON™, TX CONNECT®, ARE TRADEMARKS OF TRAXON TECHNOLOGIES. U.S. PATENTS, E.U. PATENTS, JAPAN PATENTS, OTHER PATENTS PENDING. SPECIFICATIONS ARE SUBJECT TO CHANGE WITHOUT NOTICE.

## **Photometrics**

## Candela Distribution (Direct View)



## Light Output

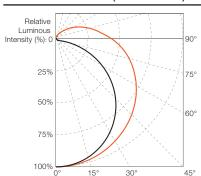
Color	Luminous Flux (lm)
300	
RGB (full-on) Red Green Blue	105 lm 21 lm 75 lm 15 lm
500	
RGB (full-on) Red Green Blue	175 lm 35 lm 125 lm 25 lm
1000	
RGB (full-on) Red Green Blue	350 lm 70 lm 250 lm 50 lm

## Illuminance at a Distance



www.traxontechnologies.com

## Candela Distribution (Diffused View)



C0-C180

-C90-C270

## Light Output

Color	Luminous Flux (Im)
300	
RGB (full-on) Red Green Blue	84 lm 17.4 lm 57 lm 12 lm
500	
RGB (full-on) Red Green Blue	140 lm 29 lm 95 lm 29 lm
1000	
RGB (full-on) Red Green Blue	280 lm 58 lm 190 lm 40 lm

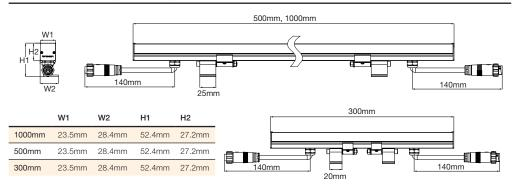
Horiz.Spread: 113.2°

## Illuminance at a Distance

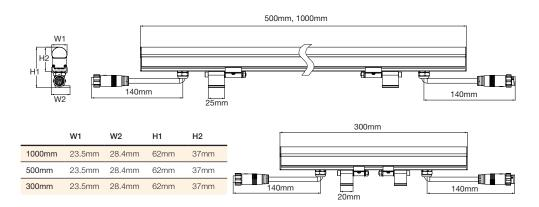


www.traxontechnologies.com

## Fixture Dimensions (Direct View)

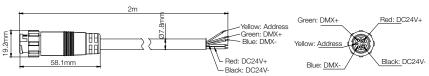


## Fixture Dimensions (Diffused View)

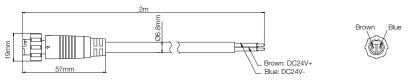


#### **Accessories Dimensions**

#### Start Cable, 5-wire, 2m (AM437890055)



#### Starter Cable, 2-wire, 2m (AM437930055)



### End Cap with $120\Omega$ terminator (AM437910055)

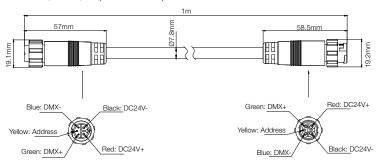


#### www.traxontechnologies.com

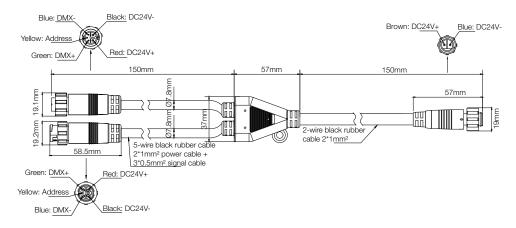
©2021 TRAXON TECHNOLOGIES - AN OSRAM BUSINESS. ALL RIGHTS RESERVED. TRAXON™, TX CONNECT<sup>®</sup>, ARE TRADEMARKS OF TRAXON TECHNOLOGIES. U.S. PATENTS, E.U. PATENTS, JAPAN PATENTS, OTHER PATENTS PENDING. SPECIFICATIONS ARE SUBJECT TO CHANGE WITHOUT NOTICE.

#### **Accessories Dimensions**

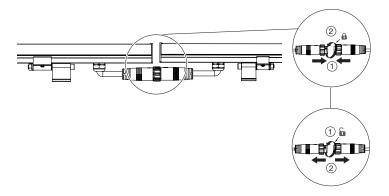
#### Inter cable, 5-wire,1m (AM437900055)



#### Y-cable, 0.15m (AM437920055)

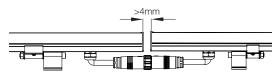


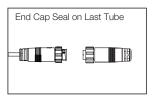
## **Cable Connection**



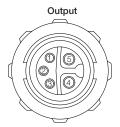
#### Tube-to-Tube Clearance

To maintain consistent LED pitch and to allow for thermal expansion for Tubes.

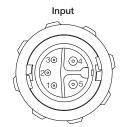




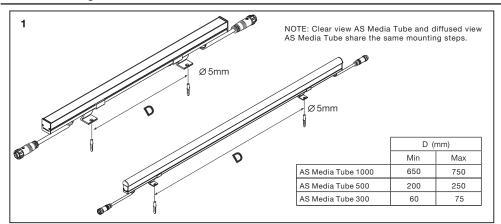
Connector Pin Assignment

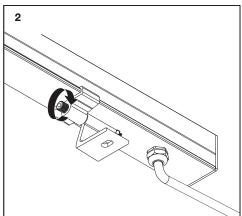


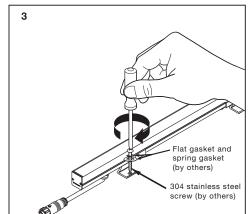
Wire#	Description	Color
1	DMX+	Green
2	Address	Yellow
3	DMX-	Blue ===
4	DC24V-	Black ===
5	DC24V+	Red ===

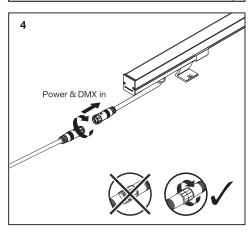


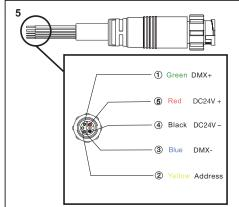
## **Bracket Mounting**



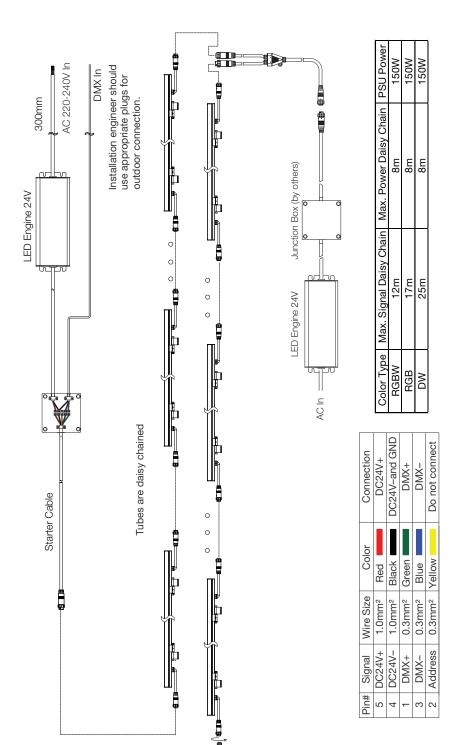








## System Diagram



The Address wire only need to be connected during address configuration, it is not needed during operation.

This wiring diagram shows only typical connections. Actual wiring depends on LED Tube configuration and installation. Actual no. vary according to cable lengths and signal source. Please consult your local Traxon office for aid.

#### www.traxontechnologies.com

# Ordering

## Fixtures

Model No.	Description	Item Code
TU.AT.3210100	AS MEDIA TUBE RGB 1000 10PXL DF R	AM435920055
TU.AT.2205100	AS MEDIA TUBE RGB 500 5PXL DF R	AM435930055
TU.AT.1203100	AS MEDIA TUBE RGB 300 3PXL DF R	AM435940055
TU.AT.3210000	AS MEDIA TUBE RGB 1000 10PXL CR	AM436010055
TU.AT.2205000	AS MEDIA TUBE RGB 500 5PXL CR	AM436020055
TU.AT.1203000	AS MEDIA TUBE RGB 300 3PXL CR	AM436030055

## TX Connect

Model No.	Description	Item Code
TU.AC.1400100	AS MT STARTER CABLE, 5-WIRE, 2M	AM437890055
TU.AC.1400200	AS MT INTER CABLE, 5-WIRE, 1M	AM437900055
TU.AC.1400300	AS MT END CAP WITH 120Ω TERMINATOR	AM437910055
TU.AC.1400400	AS MT Y-CABLE, 0.15M	AM437920055
TU.AC.1401100	AS MT STARTER CABLE, 2-WIRE, 2M	AM437930055
TLLAC 1401300	AS MT_INTER CABLE 2-WIRE 1M	AM437950055

## TX Control

Model No.	Description	Item Code
N/A	LED ENGINE 100W 24V OUTDOOR	AM175860055
N/A	LED ENGINE 185W 24V OUTDOOR	AM175880055
N/A	LED ENGINE 320W 24V OUTDOOR	AM175900055

Our Brands





©2021 TRAXON TECHNOLOGIES - AN OSRAM BUSINESS. ALL RIGHTS RESERVED. TRAXON™, TX CONNECT®, ARE TRADEMARKS OF TRAXON TECHNOLOGIES. U.S. PATENTS, E.U. PATENTS, JAPAN PATENTS, OTHER PATENTS PENDING. SPECIFICATIONS ARE SUBJECT TO CHANGE WITHOUT NOTICE.