

Quantity:



. CE 達 F©

**Product Specifications** 

traxon eccue

# PROPOINT<sup>™</sup> Pixel Dynamic White Diffused Dome

Date:

Company: Project:

The PROPOINT Pixel Dynamic White Diffused Dome is an AC line powered, high brightness luminaire. The luminaire is controllable via DMX512, and is connected using a daisy chain topology, allowing easy installation to form long run lengths. Remote Device Management (RDM) circuits are built into each luminaire which enables extensive control and monitoring of the entire installation. The PROPOINT Pixel Dynamic White Diffused Dome has a low-profile and is ideal for many types of exterior architectural, retail, and hospitality façades where a changeable range of white is desired or to create white media effects.

Model	PROPOINT Pixel Diffused Dome
Light Source	6 pcs 2200K / 6 pcs 6500K LEDs
Color Range	DW (2200K-6500K)
Viewing Angle	140°
Luminous Flux	633 lm
Efficacy	31 lm/W
Lumen Maintenance	L <sub>70</sub> @ 25° 81,000 hours
Cover Lens	2.0mm UV stable polycarbonate
Housing	Die Cast Aluminum
Size	144.8 x 81.3 x 119.4mm (5.7" x 3.2" x 4.7")
Weight	1.35 kgs (2.98 lbs.)
Regulatory/Product Certifications	cETLus, CE, FCC, RoHS, REACH, ASTM B117-16, ANSI 3G, IK10
Operating Temperature	-30°C to +50°C (-22°F to +122°F)
Minimum Starting Temperature	-20°C (-4°F)
Storage Temperature	-40°C to +80°C (-40°F to +176°F)
Environment	IP66 Outdoor, suitable for coastal environments
Humidity	85%, non-condensing

### **Electrical Specifications**

Input Voltage <sup>1</sup>	100-277Vac 50/60Hz
Power Consumption	20W
Power Factor	≥0.9

### System Specifications

Power	AC Line
Control	DMX512, RDM Enabled
Power Supply	Integrated

#### 1. Auto-switching. Single phase (line, neutral and ground).

LED CH4RACTERISTICS: Because LEDs are semiconductor devices, their performances are subject to inherent variability commonly found in semiconductor industry. To improve consistency in performances are subject to inherent variability commonly found in semiconductor industry. To improve consistency in performances are subject to inherent variability commonly found in semiconductor industry. To improve consistency in performances are subject to inherent variability commonly found in semiconductor industry. To improve consistency in performances are subject to inherent variability in the manufacturer south LEDs into bins according to different present parameters, such as forward driving voltage, illumination, etc. Whereas binning is a sorting function, it is not a correction process. Inherent variability in the manufacturing process always results in different binning distributions according to different production lots. Traxon uses automatically binned LEDs on its products, thereby minimizing output variations within the model range.

As with all electronic devices, LED output degrades over time – a term called lumen depreciation. This also explains why it is nearly impossible to expect photometric performances of two LED products with different service life spans to be the same. The rate of LED degrade is a complicated function involving many factors, such as operating difficiency, duration of continuous operation and, more significantly, environmental conditions (ambient temperature for example). If allower, dworking under going and with good ventilation, LED devices enjoy long service lives over conventional light sources. When using/installing LED devices, care should be taken to ensure that the devices will operate within the operating conditions specified in respective product literature.

Lumen measurement complies with LM-79-08 standard. Lumen maintenance is calculated based on LM-80 compliant measurement

#### www.traxontechnologies.com www.osram.us/traxon

©2020 TRAXON TECHNOLOGIES - AN OSRAM BUSINESS. ALL RIGHTS RESERVED. TRAXON™ AND TX CONNECT<sup>®</sup> ARE TRADEMARKS OF TRAXON TECHNOLOGIES. U.S. PATENTS, E.U. PATENTS, JAPAN PATENTS, OTHER PATENTS PENDING. SPECIFICATIONS ARE SUBJECT TO CHANGE WITHOUT NOTICE.

# PROPOINT<sup>™</sup> Pixel Dynamic White Diffused Dome

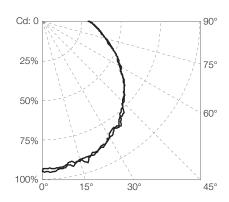
Photometrics

Source Specifications

LED Source	6 pcs 2200K / 6 pcs 6500K LEDs			
Viewing Angle	140°			
Cover Lens	Diffused Dome UV stable polycarbonate			

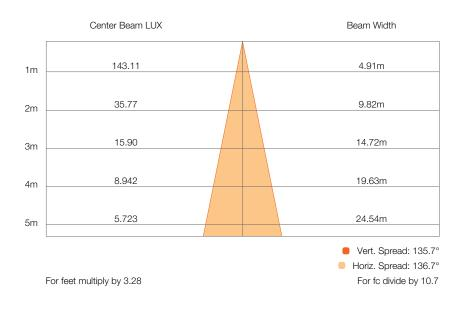
Candela Distribution

Light Output



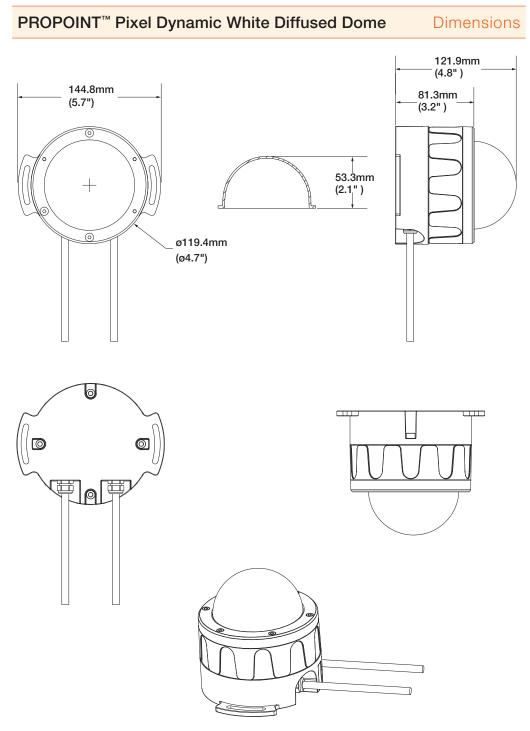
Color Temperature	Luminous Flux (Im)	Candela Distribution @100%	Efficacy (Im/W)
White (full on)	633.25	144.6	31.24
Warm White (2200K)	237.57	56.37	20.59
Warm White (2700K)	319.32	61.31	23.65
Neutral White (4000K)	567.94	107.9	30.37
Cold White (6500K)	389.23	90.45	34.14

# Illuminance at a Distance



www.traxontechnologies.com www.osram.us/traxon

©2020 TRAXON TECHNOLOGIES - AN OSRAM BUSINESS. ALL RIGHTS RESERVED. TRAXON™ AND TX CONNECT<sup>®</sup> ARE TRADEMARKS OF TRAXON TECHNOLOGIES. U.S. PATENTS, E.U. PATENTS, JAPAN PATENTS, OTHER PATENTS PENDING. SPECIFICATIONS ARE SUBJECT TO CHANGE WITHOUT NOTICE..



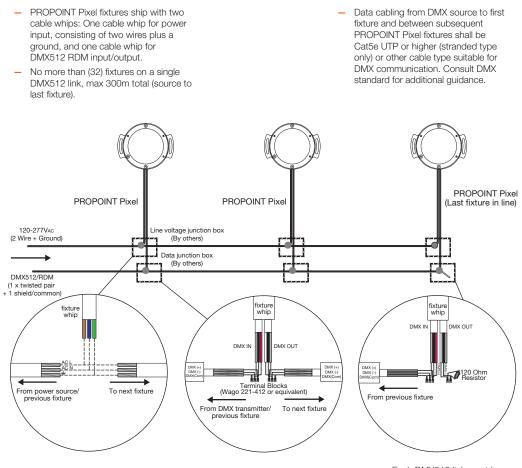
# ProPoint Pixel open wire cable lengths

	Power input cable	Data in/out cable (combined)
Cable Length (open wire)	1830mm (72")	1830mm (72")

www.traxontechnologies.com www.osram.us/traxon

©2020 TRAXON TECHNOLOGIES - AN OSRAM BUSINESS. ALL RIGHTS RESERVED. TRAXON™ AND TX CONNECT<sup>®</sup> ARE TRADEMARKS OF TRAXON TECHNOLOGIES. U.S. PATENTS, E.U. PATENTS, JAPAN PATENTS, OTHER PATENTS PENDING. SPECIFICATIONS ARE SUBJECT TO CHANGE WITHOUT NOTICE..

# PROPOINT<sup>™</sup> Pixel Dynamic White Diffused Dome System Diagram



### Each DMX512 link must be properly terminated to prevent signal reflections.

### **General Notes**

- All data cabling must adhere to ANSI E1.11-2008 (R2013) Entertainment Technology – USITT DMX512-A, Asynchronous Serial Digital Data Transmission Standard for Controlling Lighting Equipment and Accessories.
- Fixture is RDM compatible.
- Fixtures allow a universal input of 100Vac to 277Vac.
- Data termination shall utilize cage clamp terminal blocks, or equivalent.
  Wire nuts are not permissible and will void warranty.
- The method of line voltage termination, both for data and power, is at the discretion of the installing contractor, and/or engineer. Splicing and/or joining of cables must adhere to all applicable electrical codes.
- Cables must be spliced/joined in a weatherproof enclosure/junction box, which is to be properly rated and provided by others.

www.traxontechnologies.com www.osram.us/traxon

©2020 TRAXON TECHNOLOGIES - AN OSRAM BUSINESS, ALL RIGHTS RESERVED, TRAXON<sup>™</sup> AND TX CONNECT<sup>®</sup> ARE TRADEMARKS OF TRAXON TECHNOLOGIES. U.S. PATENTS, EU, PATENTS, JAPAN PATENTS, OTHER PATENTS PENDING, SPECIFICATIONS ARE SUBJECT TO CHANGE WITHOUT NOTICE...

## Model Number

PP .	X1	. 9	х	Х	х	0	х
PROPOINT	Pixel	Control	Color	CCT	Lens		Finish
		9: DMX	1: Static White	3: 3000K	1: Clear Lens		1: Gray
			2: DW	4: 4000K	2: Diffused Dome		2: Black
			4: RGBW	7: 2200K-6500K (DW)	3: Diffused Prism		3: White
			A: RGB		4: Diffused Drum		
					5: Diffused Lens		

### Fixtures

Model Number	Description	Item Code
PP.X1.927201	PROPOINT Pixel DW Diffused Dome Gray	AM369040055
PP.X1.927202	PROPOINT Pixel DW Diffused Dome Black	AM369090055
PP.X1.927203	PROPOINT Pixel DW Diffused Dome White	AM369140055

# Accessories

Model Number	Description	Item Code
AM243520054	PROPOINT Termination Kit	AM243520054

## Our Brands





©2020 TRAXON TECHNOLOGIES - AN OSRAM BUSINESS. ALL RIGHTS RESERVED. TRAXON™ AND TX CONNECT<sup>®</sup> ARE TRADEMARKS OF TRAXON TECHNOLOGIES. U.S. PATENTS, E.U. PATENTS, JAPAN PATENTS, OTHER PATENTS PENDING. SPECIFICATIONS ARE SUBJECT TO CHANGE WITHOUT NOTICE..